Weekly Market Pulse check by TDMM





Crypto Scoreboard

Rank	Name	Price	24h%	7d%	Market Cap	Volume(24h)	Circulating Supply	Last 7 Days
1	Bitcoin BTC	\$99,046.95	▲ 1.37%	12.811%	\$1,959,717,417,923	\$97,758,317,212 989,702 BTC	19,785,743 BTC	munden
2	Ethereum ETH	\$3,387.37	▲ 8.35%	11.00%	\$407,935,424,486	\$52,028,579,354 15,396,975 ETH	120,428,391 ETH	mmmmm
3	Tether USDT	\$1.00	▲ 0.03%	▲ 0.07%	\$130,840,895,382	\$194,103,636,697 193,899,798,687 USDT	130,718,783,156 USDT	mayer
4	Solana SOL	\$262.42	▲ 8.88%	▲ 26.47%	\$124,570,797,850	\$11,054,184,063 42,221,33 SOL	474,697,936 SOL	mummy
5	BNB BNB	\$634.17	▲ 3.74%	▲ 3.37%	\$91,326,537,286	\$2,804,169,310 4,411,670 BNB	144,010,576 BNB	And round
6	XRP XRP	\$1.39	▲ 24.51%	▲ 72.71%	\$78,952,888,385	\$16,258,353,992 11,740,156,410 XRP	56,931 <mark>,242,</mark> 174 XRP	mmmm
7	Dogecoin DOGE	\$0. <mark>3967</mark>	▲ 2.42%	▲ 9.57%	\$58,269,136,675	\$8,504,871,322 21,503,358,188 DOGE	146,892,426,384 DOGE	mymmumhan
8	(\$) USDC USDC	\$0. <mark>9</mark> 99	▼ 0.01%	▲ 0.01%	\$38,307,771,515	\$14,447,948,636 14,448,803,06 USDC	38,313,374 <mark>,</mark> 282 USDC	Maymondelman
9	Cardano ADA	\$0.8844	▲ 11.55%	4 9.95%	\$30,999 <mark>,</mark> 753,543	\$3,80,428,369 3,715,016,387 ADA	35,052,930,436 ADA	an manual
10	TRON TRX	\$0.2003	▲ 1.50%	▲ 13.09%	\$17,297,234,464	\$878,922,887 4,391,076,140 TRX	86,352,701,075 TRX	mann

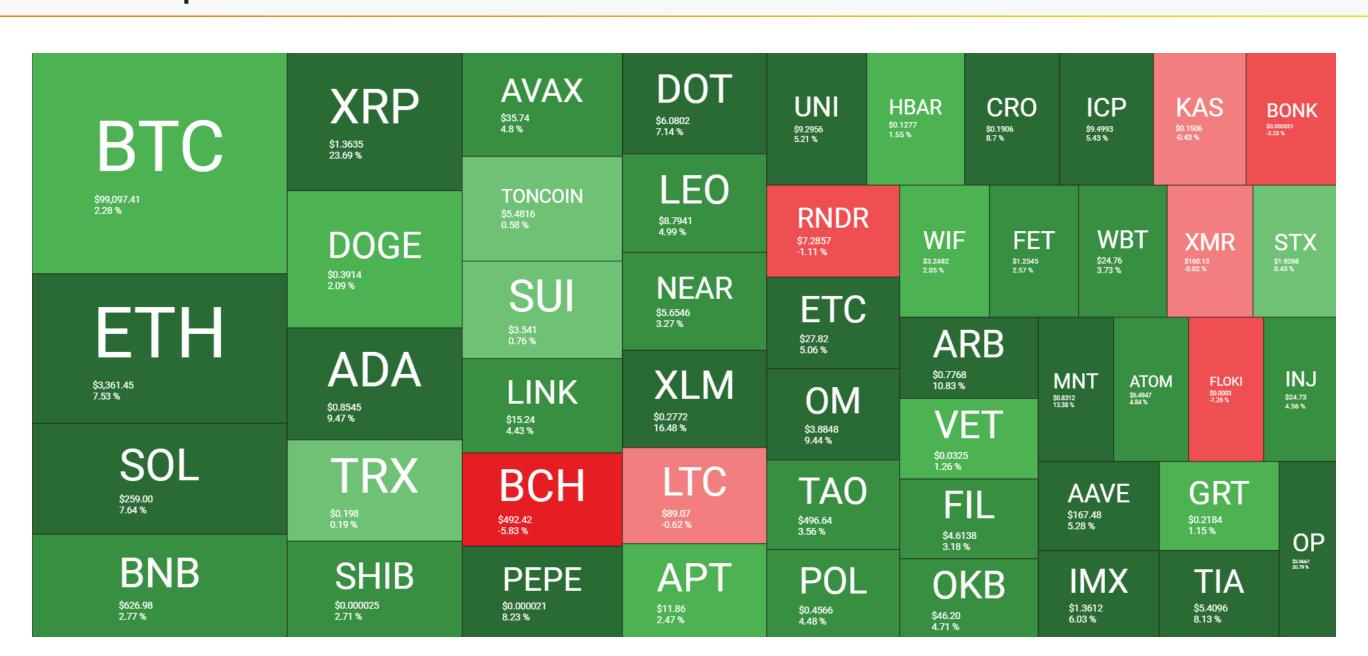
Top Movers & Shakers - 100 Coins

Name	7D	Name	7D
MANTRA OM	▲ 137.32%	Peanut the Squirrel PNUT	→ 26.78%
Stellar XLM	▲ 115.40%	dogwifhat WIF	→ 6.59%
Hedera HBAR	▲ 104.59%	Popcat (SOL) RUNE	→ 3.29%
XRP XRP	▲ 75.13%	R THORChain ADA	→ 1.56%
FTX Token FTT	▲ 57.12%	T Bittensor TAO	▼ 1.53%
Tezos XTZ	▲ 52.86%	Helium HNT	→ 0.17%
Algorandi ALGO	▲ 48.43%		
Flare ALGO	46.52%		
Cardano ADA	46.43 %		
Bank BONK	46.06%		

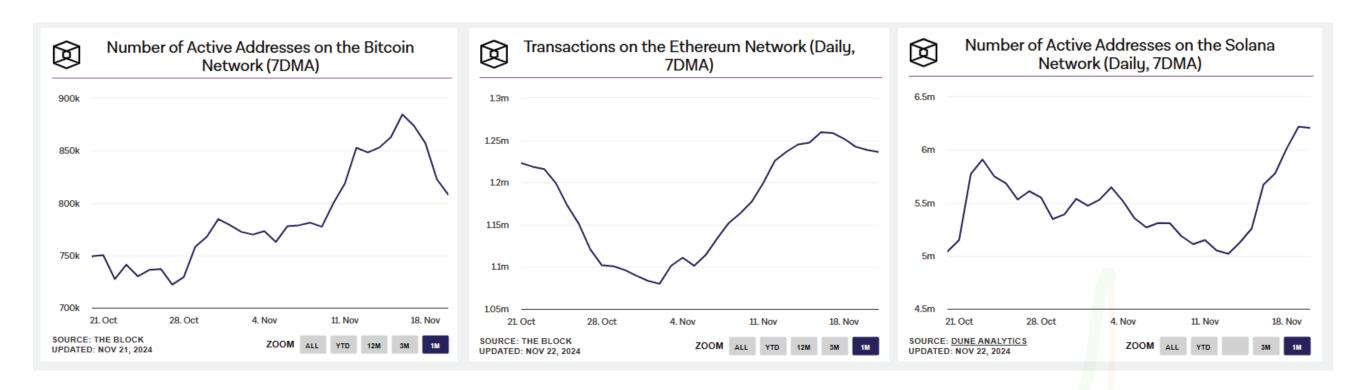
Sector Rundown

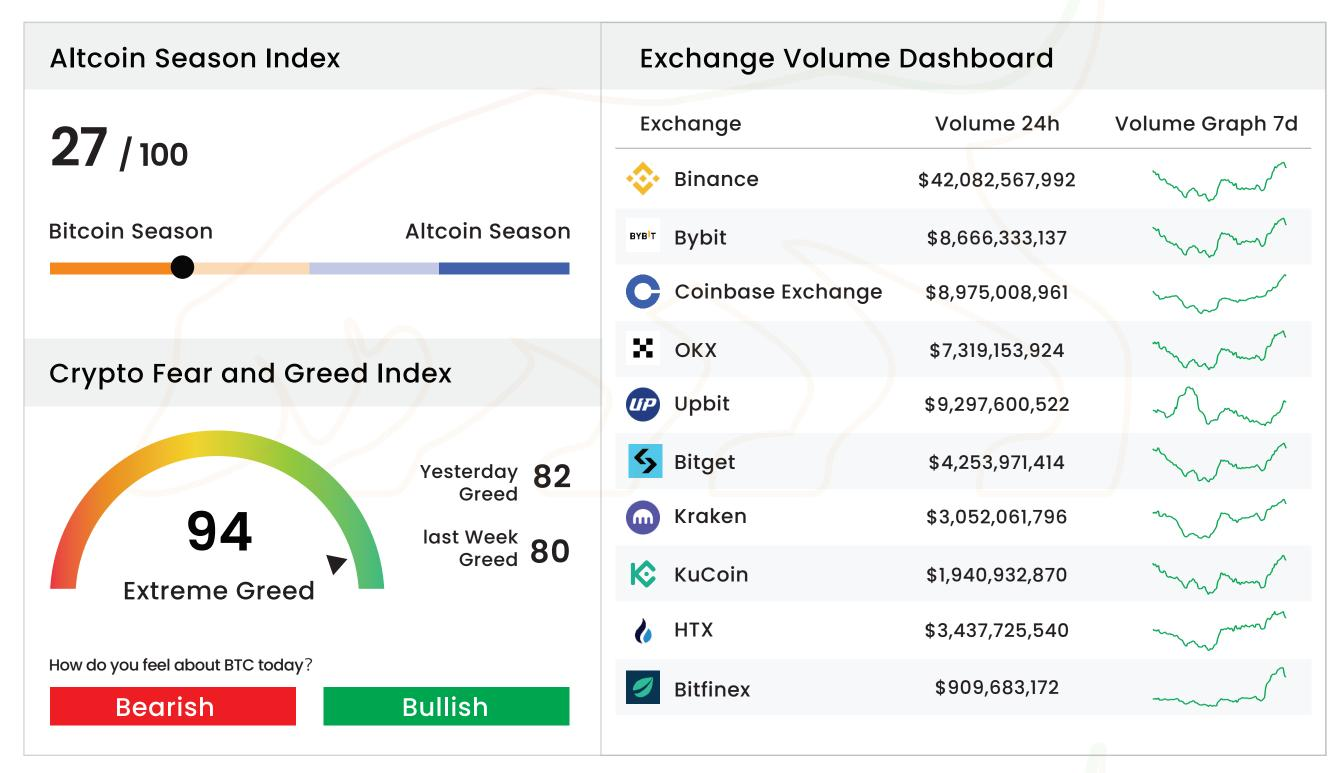
Sector	Change	Up	Down	Trend	RSI
QC 500	+14.54%	415	84	40 Neutral	52 Neutral
Currency	+19.32%	28	2	51 Neutral	61 Neutral
Platform	+25.45%	47	1	43 Neutral	57 Neutral
DeFi	+12.90%	44	6	39 Neutral	51 Neutral
Exchange	+10.62%	18	4	55 Neutral	58 Neutral
Meme	+3.03%	21	29	58 Neutral	48 Neutral
Game	+11.14%	33	8	25 Bearish	48 Neutral
NFT	+12.36%	18	4	30 Bearish	49 Neutral
Metaverse	+14.41%	14	1	35 Neutral	54 Neutral
Fan	+7.39%	2	2	11 Bearish	45 Neutral
Services	+15.07%	24	2	38 Neutral	53 Neutral

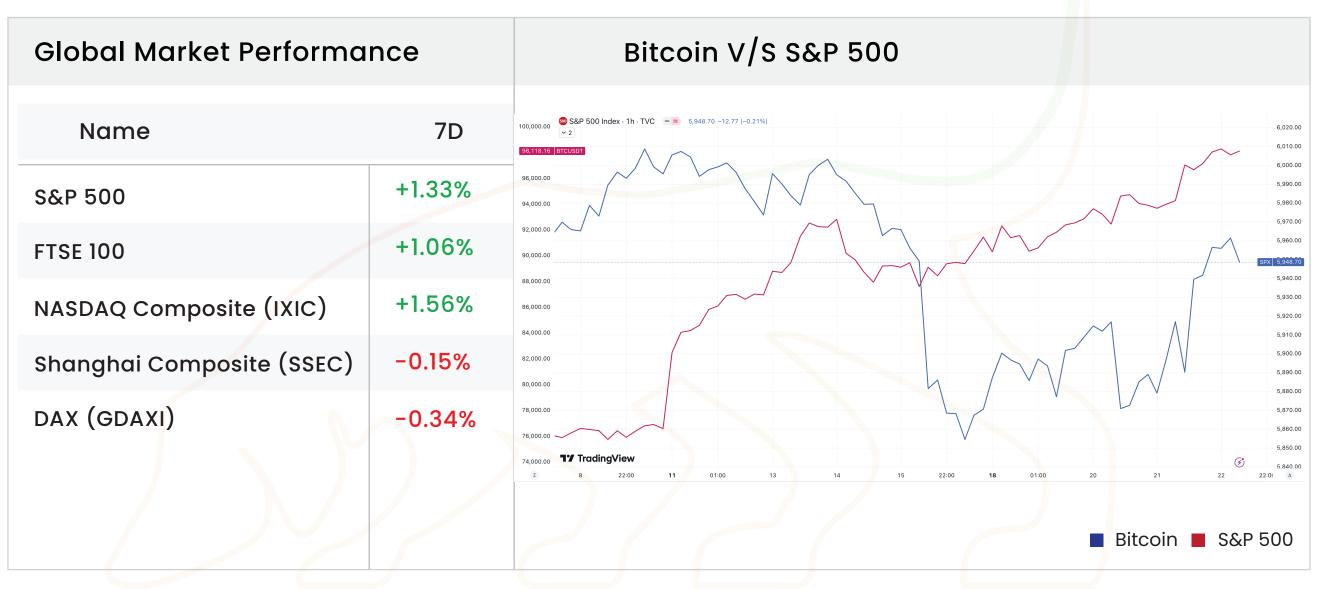
HeatMap 7D



On-Chain Analysis







NFT Landscape Overview









Market	Avg Pri <mark>ce</mark>	Volume 7d
(a) OpenSea	\$210.53 • +28.11%	\$49.67M
Blur	\$1.04k 12.93%	\$37.68M
Magic Eden	\$2.86k • +10.88%	\$35. <mark>37</mark> M
S UniSat	\$138.13k +21.29%	\$12.4M
Element Market	\$251.99 ▼ -11.29%	\$7.52M
1 Tensor	\$311.95 • +13.29%	\$5.51M
OKX NFT Marketplace	\$1.29k • +0.746%	\$4.69M
CryptoPunks	\$1.53k • +19.5%	\$4.56M
Sorare	\$25.17 ▼ -6.54%	\$2.43M
O SX2Y2	\$4.82k ▼ -21.7%	\$984.06k

Top NFT Collections

	Name	Volume 7D	Est. Market Cap	Floor Price
	BTCat	23,616,034.21 MATIC	80,948.67 MATIC	26 MATIC
	PudgyPenguins	2,595.31 ETH	134,641.76 MATIC	11.63 ETH
DOMO AND	BoredApeYachtClub	2,317.18 ETH	2,500 ETH	12.95 ETH
MAKER	Milady	1,629.4 ETH	11,572.05 MATIC	6.21 ETH
	Doodles	1,064.17 ETH	71,578.54 ETH	2.1 ETH
	MutantApeYachtC	1,064.17 ETH	111,639.36 ЕТН	2.0 <mark>3</mark> 9 ETH
AZUKI	Azuki	925.1 ETH	45,596.32 ETH	4. <mark>5</mark> 99 ETH
Constitution	Liberty Cats	6,245,655.63 MATIC	3,316,121.94 MATIC	66,995.37 MAT
	Truth Seeker Patr	837.33 ETH	700,246,823.66 MATIC	0.1888 ETH
	Base Monkey	3,269.05 ETH	37,629.84 ETH	0.005 ETH

This Week's Hottest Headlines

Solana has surpassed \$260 to hit a new all-time high

Bitcoin surpasses the Taiwan Dollar to become the 12th largest currency globally, achieving an all-time high (ATH) of \$98.3K

Total cryptocurrency market cap hits a new all-time high of \$3.22T

A child launched a memecoin via Pump.fun and then sold their tokens early for a five-figure profit.

Coinbase takes the #1 spot in Finance on the iOS App Store in the US.

About TDMM

TDMM, an integral part of the TradeDog Group, is an established crypto trading firm. The company excels in building scalable liquidity for digital assets, having generated over \$10 billion in trading volume. Leveraging decades of experience across top financial institutions in trading stocks, commodities, and digital currencies, TDMM has been active in the crypto markets since 2015, providing liquidity provisioning and market-making for legacy tokens such as XRP, BCH, ETH, ETC.

For more information or if we can help with anything, please visit

www.tdmm.io or contact us at inquiry@tdmm.io

Follow TDMM for more content: Twitter, LinkedIn, Instagram

Disclaimer

This material is for informational purposes only and intended for experienced institutional investors. It is not an offer, commitment, or personal advice. **TDMM** operates globally and may not be subject to local regulations. We may hold conflicting interests in the assets mentioned. Information is based on reliable sources but not guaranteed. Digital asset investments carry risks and may not suit all investors. **TDMM** is not liable for any losses, and this material cannot be copied or shared without permission.

Content Sources







